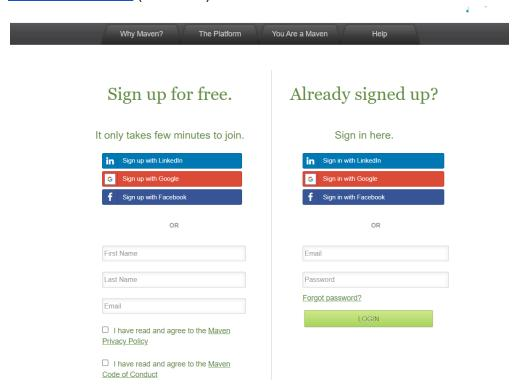
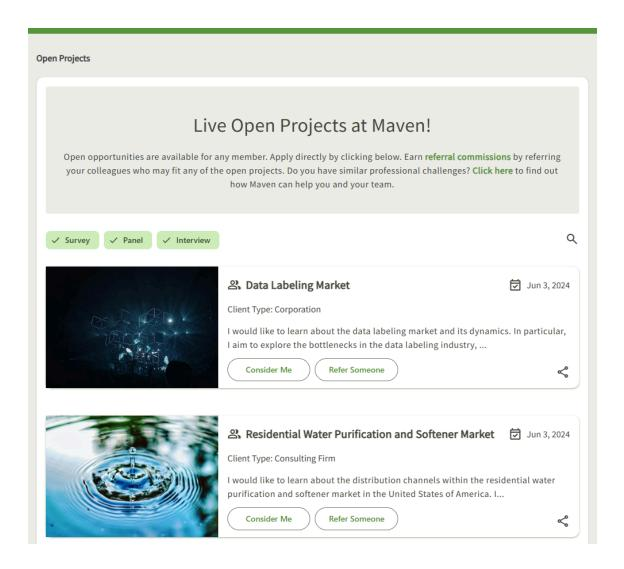
Step-by-Step Guide | Referring Colleagues & Friends To Maven Open Projects

You can easily refer colleagues and friends to Maven Open Projects by following these simple steps.

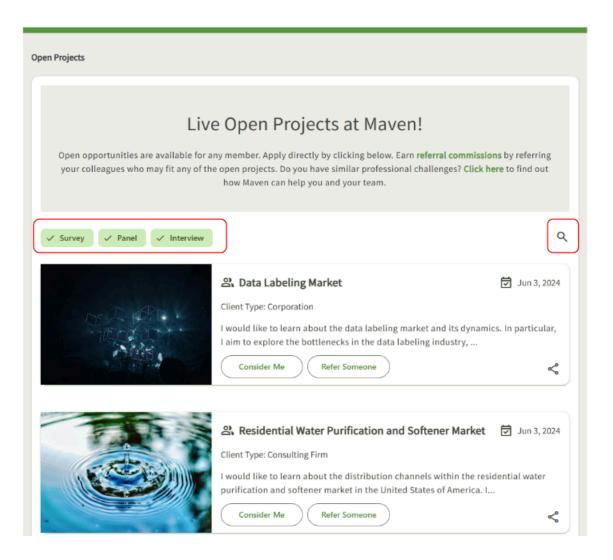
1. Log into your Maven account or create an account if you don't already have one. Welcome to Maven (Maven.co).



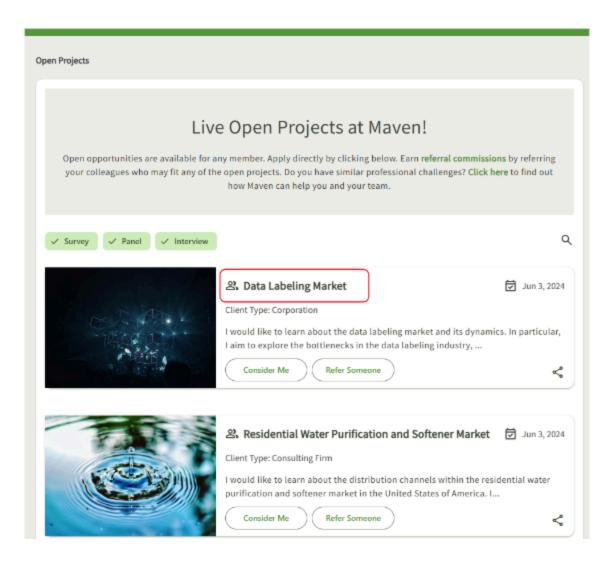
2. Explore the open projects board on Maven's platform: Open Projects Archives | Maven Research (https://app.maven.co/call/open-project). Scroll down to review the live open projects and descriptions. The newest projects will show up at the top.



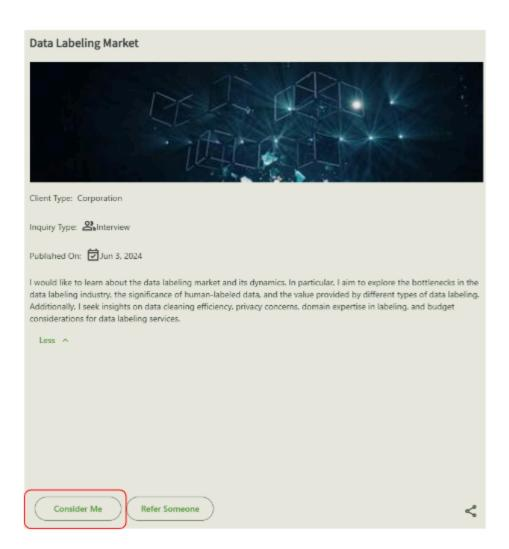
3. Refine search by project type using the green buttons on the top left. Or, filter by keywords using the search icon on the top right.



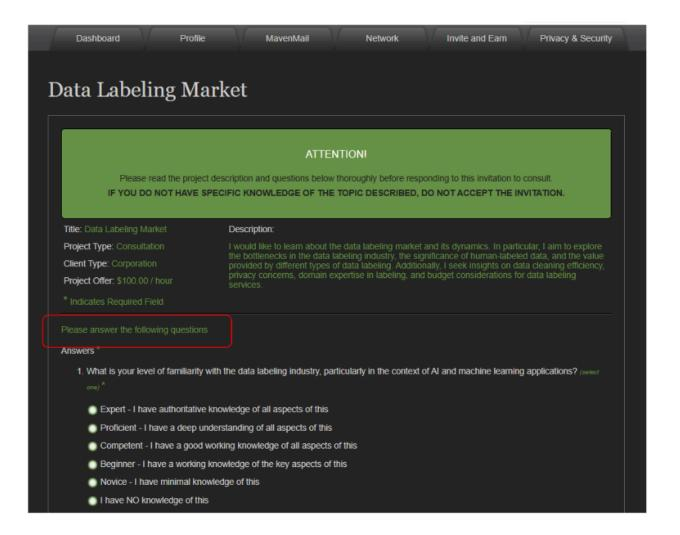
4. For more information on any project, click the Project Title.



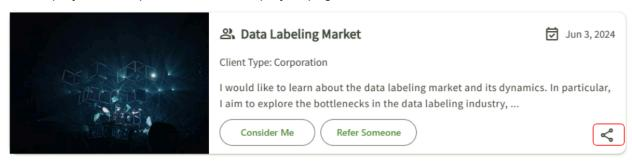
- 5. Upon reviewing the full project description, either refer someone or apply for the project yourself, if you have the relevant background and the specific topic knowledge.
- 6. To apply for the project yourself:
 - a. Click on the Consider Me button.

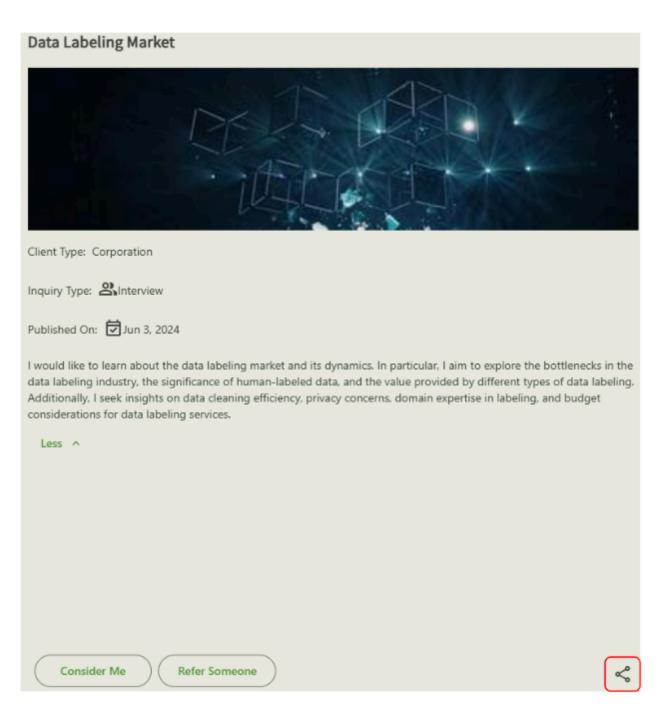


b. You will be redirected to the project page to answer questions.

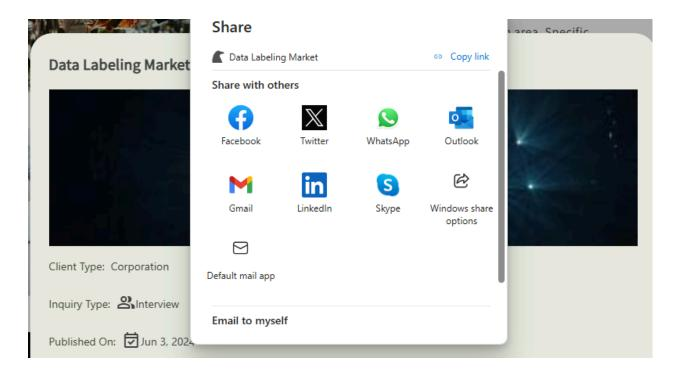


- 7. To refer someone to this project using the Share & Earn feature.
 - a. Click on the connect icon, labeled Share & Earn, on the bottom right of the project description or on the full project page.



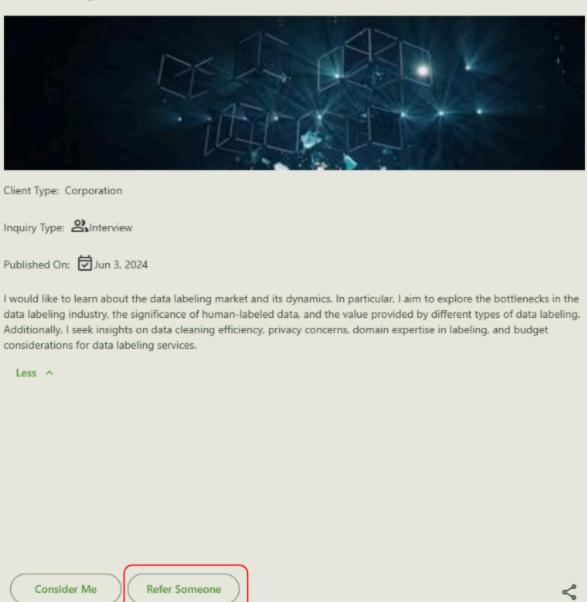


b. A pop-up window will appear which gives you various options to share with others, based on your personal preferences.

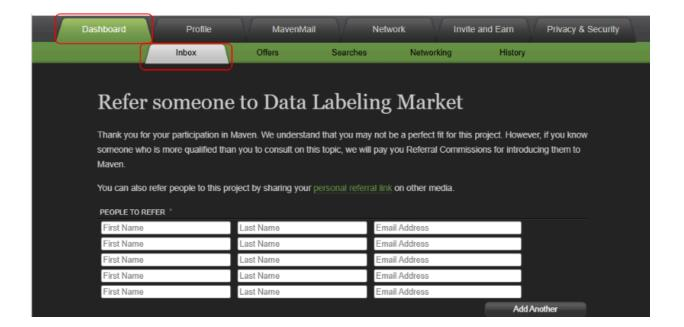


- 8. To refer someone to this project using the Refer Someone button.
 - a. Click on the Refer Someone button.

Data Labeling Market



b. You will be redirected to your profile Dashboard Tab, and the Inbox sub-tab. You can refer someone to the project using any of the methods provided, based on your personal preference.



- c. Method one is to share your personalized referral link on social media by following the steps below.
 - i. Click on the personal referral link highlighted in green.

Thank you for your participation in Maven. We understand that you may not be a perfect fit for this project. However, if you know someone who is more qualified than you to consult on this topic, we will pay you Referral Commissions for introducing them to Maven.

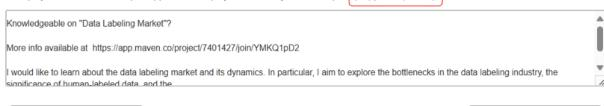
You can also refer people to this project by sharing your personal referral link on other media.

ii. You will be redirected to the Refer to Project tab. You can copy your personalized project referral link by using the Copy to Clipboard link highlighted in green. Then, paste your link into a social media post or into an email.

Refer to Project

You can share the link or the text below with qualified people you want to invite to participate in the project. We will pay you Referral Commissions for introducing them to Maven.

Your project referral link is: https://app.maven.co/project/7401427/join/YMKQ1pD2 (Copy to Clipboard)



Cancel

Copy to Clipboard

iii. You can also copy your personalized project referral link along with customized project copy to make it easier to provide context when you share. If you prefer this method, use the Copy to Clipboard button. Then, paste the link with copy into a social media post or into an email.

Refer to Project

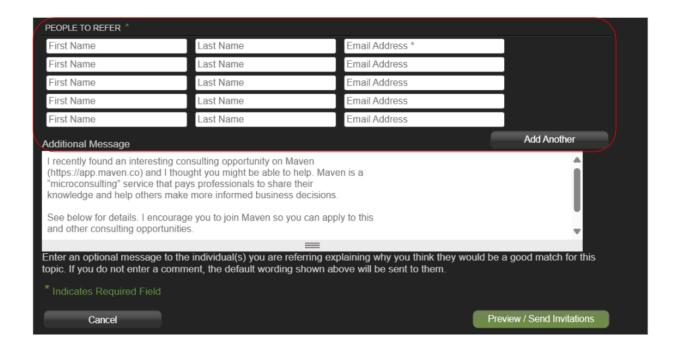
Refer to Project

You can share the link or the text below with qualified people you want to invite to participate in the project. We will pay you <u>Referral Commissions</u> for introducing them to Maven.

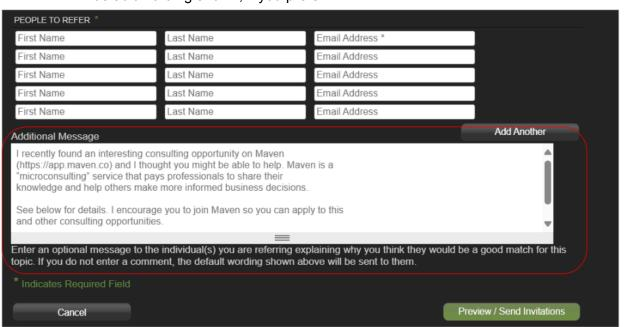
Your project referral link is: https://app.maven.co/project/7401427/join/YMKQ1pD2 (Copy to Clipboard)



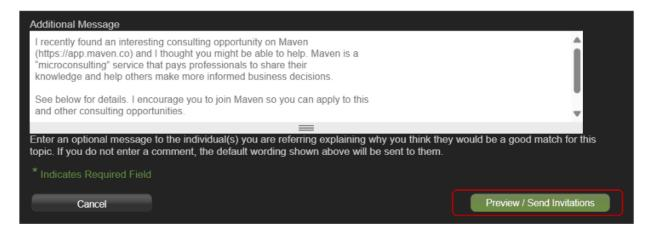
- d. Method two is to manually enter contacts by following the steps below.
 - i. Enter the First Name, Last Name and Email Address in the boxes provided. Click Add Another if you need more contact fields.



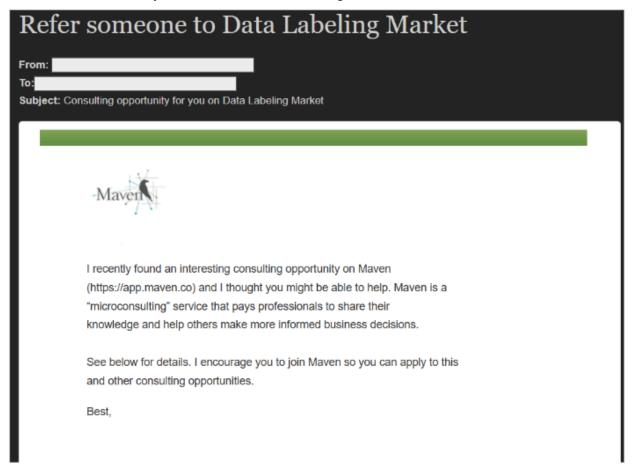
ii. Enter a personalized message in the white box provided or keep the default wording shown, if you prefer.



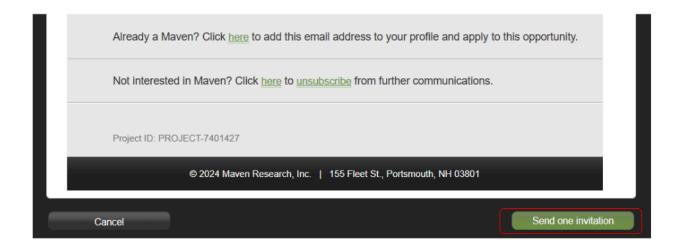
iii. Once ready, click the Preview / Send Invitation button.



iv. Preview your invitation before sending.



v. Scroll down and click the Send Invitation button at the bottom of the page.



9. Congratulations! You have successfully referred others to a Maven Open Project.